
# Building Your Portfolio for Residency – The MSPE and Curriculum Vitae



A Presentation for OMS-1 and OMS-2 Students

**September 16, 2015** 

Michael C. Tobin, D.O., M.B.A.

Associate Dean for Postgraduate Affairs

VCOM - Carolinas

### Agenda

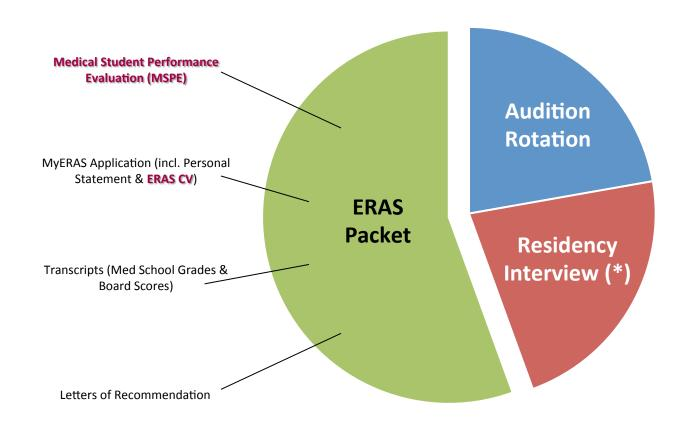


- Part I The MSPE or "Dean's Letter"
- Part II The Two "Residency CVs": the Formal CV and the ERAS CV
- Part III Some "DOs" and "DON'Ts" for CVs
- Part IV CV Support Resources and Summary



### Tip #1 -

# What DO Residency Program Directors Look At When Choosing Their Entering Residency Classes?





### Tip #2 -



"You begin building your portfolio for residency (i.e., academic performance & professional attributes), in Block 1 of your medical school experience...

...If you wait to start thinking about building your residency portfolio until your 2<sup>nd</sup> or 3<sup>rd</sup> Year, you're starting too late!"

### It's Not Just Year Three...Early Accomplishments are Important!



#### **Academic Performance**

- **Pre-Clinical Grades**
- Part 1/Step 1 Board Scores
- Clinical Grades

#### **Professional Attributes**

- **VCOM Outreach** (Mini-Med School, etc.)
- **Volunteer Service** (International Mission Trips, etc.)
  - Presentations, Research and
- **Professional Organization Memberships**
- Leadership

**Publications** 

Special Honors (Scholarships, etc.)













### Part I –

# The Medical Student Performance Evaluation (MSPE) or The "Dean's Letter"



# Refresher – Key Components of the ERAS Packet



#### MSPE

- MyERAS Application (incl. Personal Statement and information for ERAS to generate the ERAS CV)
- Letters of Recommendation
- Transcripts (medical school and board scores)



### The MSPE ("Dean's Letter")



 The former "Dean's Letter of Evaluation", was changed to the "Medical Student Performance Evaluation" ("MSPE") in 2002; yet the slang term "Dean's Letter" still persists.

#### The MSPE is:

- A document that ensures **consistency** across all medical schools (i.e., there is a recommended standard content)
- An objective Evaluation Document, <u>not</u> a Letter of Recommendation
- A document that includes evaluation of <u>both</u> academic performance and professional attributes
- A document that describes, in a sequential and narrative format, a student's performance, as compared to that of his/her peers, through three full years of medical school (e.g., via rank in class or scattergram)
- A critically-important component of a student's application to residency (i.e., a critical part of the ERAS Packet for each student)



### **MSPE – Some Basic Concepts**



- The MSPE is <u>NOT</u> a letter of recommendation; but an <u>objective evaluation</u> and <u>recitation of facts</u>
- As such, it may contain negative, as well as positive, aspects of your performance (examples of this in future slides)
- While every opportunity is taken to advocate for you, your performance must speak for itself, based both on what you provide to us and what we have collected as your academic institution.
- The MSPE must be submitted by VCOM to ERAS, no later than September 25<sup>th</sup> of your senior year
- MSPE can only be created upon completion of <u>all</u> third year core rotations and other requirements (i.e, delay in creation of the MSPE can delay your consideration for residency)
- The MSPE is the property of VCOM, but you can view your MSPE in the Registrar's office, once it is complete



### The Seven Sections of the MSPE



- I. Dean Summary Comments (incl. unique characteristics)
- II. Registrar Identifying Information, Academic Hx. and GPA (Yrs 1-3)
- III. Summary of Student Leadership, Professionalism and Ethics
  - VCOM Outreach
  - Volunteer Service
  - Membership in Professional Organizations
  - Leadership Achievements
  - Honors
  - Research, Publications, Presentations and Patents
- IV. Student Services Summary Statement
- V. Associate Dean for Medical Education Summary Statement
- VI. Associate Dean for Clinical Affairs
  - Core Rotation Evaluation Grades and Preceptor Comments
  - Summary Statement
- VII. Preclinical Scattergrams (Blocks 1-8 performance comparisons to peers)



#### **Medical Student Performance Evaluation**

#### MSPE Report Summary by the Dean

The Dean's letter at the Edward Via College of Osteopathic Medicine is a comprehensive report of the student's performance while in medical school. This report includes all performance, academics, service and evaluations, good or bad.

Edward Via College of Osteopathic Medicine

Timothy J. Kowalski, D.O.
Dean, Carolinas Campus



## Section I – The Dean's Summary ("Cover Letter")

Includes summary of unique characteristics, preceptor comments and professional attributes.



### Section II – Information from the Registrar

#### Identifying Information from the Registrar

Student's Legar Name.	
Date:	Click here to enter a date.
Medical School:	Via College of Osteopathic Medicine
	Virg

Anticipated Degree to be Granted to	Doctor of Osteopathic Medicine (D.O.)
Student:	

#### Academic History

Student's Logal Name:

Date of Matriculation:	Click here to enter a date.
Date of Anticipated Graduation:	Click here to enter a date.
Extensions, Leaves of Absence, or Gaps in Educational	Select
Program:	
Transfer Student:	Select
Dual/Joint/Combined Degree:	Select
	Degree(s):
Repeat/Remediation Required:	Select List:
Was the student ever on academic probation:	Select

Please note that a transcript is uploaded through ERAS separately. If you are not obtaining information through ERAS you may have the student request a transcript be sent to you.

The student's overall GPA for the preclinical years is 0.00 on a 4.0 scale.

Identifying Information

Objective Evaluation – May include negative performance information

Incl. cum. GPA for preclinical years plus third year end of rotation exams



### Section III – Summary of Student Leadership, Professionalism and Ethics

Student Leadership, Professionalism and Ethics

VCOM Outreach

VCOM Mini-Med School (2014)

Distinguishing Volunteer Service

International Medical Mission Trip - Honduras - (2nd Year)

Membership in Professional Organizations

**Student Osteopathic Surgical Association (SOSA)** 

Leadership Achievements

President - VCOM Carolinas Campus 2014-2015

Honors

**Student of the Year Award – Spartanburg Regional Medical Center (3rd Year)** 

Research, Publications, Presentations and Patents

Smith, John Q., & Jones, A.F. (2015). Advanced Techniques of Cranial Manipulative Therapy. *American Journal of Cranial Manipulation*, 84, 223-228.



by the
Student
Services
Department



### Section IV – Summary Statement of "Professional Attributes"

#### Assistant Vice President for Student Services

- Involved in a number of student organizations
- Active member of the \_\_\_\_\_Organization
- Involved in number of volunteer and medical outreach activities
- Demonstrated commitment to becoming an excellent physician
- Proven ability to collaborate with others
- Received the \_\_\_\_\_ Scholarship
- Well respected
- Student leader
- Student Doctor Still will be an exceptional addition to your program

Focuses on addressing questions Program Directors will ask themselves:

Will this person be a hard-working, diligent resident?

Is this person a teamplayer, who can work well with our other residents?

What's his/her potential to be a residency leader/ chief resident/ future leader in the specialty?



# Section V – Summary from Associate Dean for Medical Education

Was the studen or its parent inst	Select			
Mark those tha	t apply:			
Honor code infraction – minor and resolved.	Repeated honor code infractions – minor and resolved.	Honor code infractions Class II elevated to Behavioral Board, Panel, or Dean.		honor code fractions.

Objective
Evaluation - Any
negative ethical or
behavioral
performance will
be noted

Rate the student in his or her acquisition of professional characteristics? (Completed by Administration, Associate Deans, VP Student Services, and Dean)

+‡+				
	Poor	Fair	Good	Outstanding
	<75%	75% - 85%	85% - 95%	95% and above
Duty: Attendance				
Professional behavior in interactions with College professors and Administration.				
Conforms to expectations for professional dress.				

Assoc Dean
evaluates
professional
attributes again
here



# Section VI – Associate Dean for Clinical Affairs Section

Core Rotation Evaluation Grades and Preceptor Comments



The Dean weaves positive comments by preceptors into his Section I summary

#### Summary Statement

- Comments on GPA and COMLEX/USMLE scores
- Summary of Preceptor Grades (Honors/HP/P) and Comments
- Endorsement that the student should do well as a resident

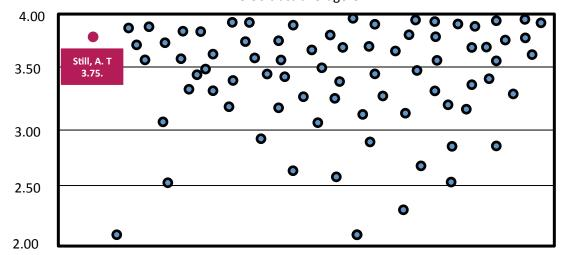


# Section VII – Block 1-8 Scattergrams (performance comparisons to peers)

Building your MSPE and CV portfolio starts with Block 1!!

#### Block 1

Class of 2016
Total Number of Students: 162
3.36 class average GPA



- In order to promote a professional environment of mutual respect among classmates
- VCOM has chosen not to rank students.
- Rather VCOM utilizes a SCATTERGRAM that demonstrates the performance of this student in comparison to his classmates in the eight preclinical blocks.



# A Modestly Useful Online Reference Document

A Guide to the Preparation of the Medical Student Performance Evaluation

Association of American Medical Colleges

Limitation: This is a 2002 document

and does not follow the current VCOM MSPE format exactly



### Part II -

# The Two "Residency CVs": The Formal CV and The ERAS CV



# Why I'm Going to Be A Bit Myopic Today



- I am going to use the term "Residency CV" today, as the primary objective for your creating a CV at this stage in your career is to secure a residency.
- Once you graduate and begin your residency, your formal CV will have other purposes, will no longer be a "residency CV" and will be expanded.
- In the future, your formal CV will truly become a constantly changing, "career-long" document.
- But today, we are only focusing on creation of "Residency CVs"



### The Residency CV

- Curriculum Vitae Literal translation is:
   "The Course of One's Life"
- It is a chronological narrative of your relevant experience and accomplishments to-date
- The primary <u>focus</u> of a Residency CV is to "showcase" your academic and other relevant achievements that (hopefully) distinguish you from other residency applicants
- The overarching <u>objective</u> of a Residency CV is to secure interviews and a residency slot of your choosing.





### **Perspectives**

- A Residency Curriculum Vitae ("CV") is an essential document in securing a position in a residency program.
- Residency Program Directors, your campus Dean and Letter of Reference authors all rely on information contained in your CV during the Application, Interview and Match activities.
- There will be two versions of your Residency CV that are created: one "formal" hardcopy CV and one electronic ERAS CV (ERAS = "Electronic Residency Application Service").



# Two Very Important Things to Remember, as You Create Your CV



- At this point in your career, your CV has two overriding <u>functions</u>:
  - It's a tool for securing residency interviews
  - It's a document that will guide the conversation during your residency interviews
  - (It <u>may</u> also be useful, if requested, in securing audition rotations)
- As to the 2<sup>nd</sup> function....Think of your CV as representing what you want to have as the talking points for your residency interview (Important: Don't include anything in your CV that you do not want raised during your interview!)





- You will generate two Residency CVs:
  - Your formal "hardcopy" CV
  - The ERAS-generated electronic CV, created by ERAS from the information you submit in your MyERAS Application
- You do not actively "create" or "format" the ERAS CV: The ERAS CV is just your MyERAS application information formatted by ERAS to look like a CV.
- You will need both versions; however, we highly recommend you create your formal, hardcopy CV <u>first</u>, and use as the source of the information you enter into MyERAS



### The Process (cont.)

- Both CV versions should contain the <u>same</u> <u>information</u>, just with <u>different formatting</u>
- There is no required "format" for the formal CV; however, we suggest you use ERAS-consistent section headings in your formal CV (more on this later)
- Most residencies will only have your ERASgenerated CV (at least before the interviews)
- You cannot scan or otherwise directly download your formal CV into your MyERAS application





# What are the Purposes of Creating the Formal Hardcopy CV?



- Assists in organizing information for entry into your MyERAS
   Application, so that ERAS can automatically create its electronic
   CV (and also so that ERAS CV information matches your formal
   CV)
- Assists you in creating your **Personal Statement** (part of your ERAS application)
- Assists the Dean in creating Section 1 of the MSPE (esp. The "unique characteristics" text)
- Assists Faculty members in writing Letters of Recommendation for your ERAS Application
- Will be required for any applications for Awards or Scholarships
- Valuable document to use in securing 4<sup>th</sup> year electives and audition rotations



# What are the Purposes of the Formal Hardcopy CV? (cont.)



- Valuable adjunct document to facilitate your residency interview activities (easier to read than ERAS-generated CV)
- Valuable document for use in **Scramble** (and to a much lesser degree SOAP)
- Creates base document for future (life-long) updating and expansion of professional CV (ERAS-created CV is mainly valuable for residency applications)
- A formal (non-ERAS) CV is will be a required document for any GME programs that don't participate in ERAS (see next slide)



# Examples: Some Programs Listed as "Not Participating" in ERAS in 2016



- Berkshire Medical Center IM Residency; Pittsfield, MA (AOA)
- Henry Ford Wyandotte Hospital IM Residency Wyandotte, MI (AOA)
- Yale-New Haven Medical Center (St. Raphael) IM Residency (ACGME – Sept. App. Cycle)
- Borinquen Medical Center FM Residency Miami, FL (AOA)
- Loma Linda University FM Residency Loma Linda, CA (ACGME Sept. App. Cycle)

Link: https://services.aamc.org/eras/erasstats/par/index.cfm



# The Seven Characteristics of an Excellent CV

- Reader-Friendly
- Original
- Complete
- Relevant
- Concise
- Distinctive
- Error-Free





### **Seven Characteristics**

- #1 Reader-Friendly
  - Must be "easy to read" (in order to be read...)



- High quality white or ivory paper ( no "creative" colors; no copy paper)
- Well-organized, with consistent formatting across all sections
- Professional appearance (no "creative" Bauhaus font, etc.)
- Ironically, has more "white space" than text
- Use both high quality paper and high-quality laser printer



### **Seven Characteristics**





- Separate information into ERAS-consistent Sections and Sub-Headings
- Do not over-utilize bolding and underlining
- Avoid wall-to-wall text
- Use indentations strategically
- Place items in reverse chronological order



### Seven Characteristics



- #1 Reader-Friendly (cont.)
  - Single font type; usually 1" border
  - Times New Roman, Arial or Verdana font only
  - Maximums: 12 point font for text; 14 point font for headings
  - Minimums: 11 point font for text; 12 point font for headings
  - No boxes or pictures
  - Header and page number on every page



### Seven Characteristics (cont.)



#### #2 - Original

- There are dozens of examples on the Internet; but DON'T import any of the text directly into your CV. Use your own original thought!
- Recipients <u>DO</u> sometimes check for plagiarism (<u>www.dustball.com/cs/plagierism.checker/</u>)

#### #3 – <u>Complete</u>

- Include all <u>relevant</u> activities in sufficient detail (see next Characteristic)
- Account for any significant "time gaps" from undergraduate to medical school (esp. for students from non-traditional educational pathways, post-baccalaureate programs, etc.)



### Seven Characteristics (cont.)



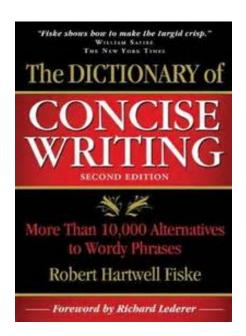
#### #4 - Relevant

- For every piece of information, ask the question: Is this information relevant toward helping me secure a residency?
- Include <u>all</u> relevant information from your medical school education
- Include <u>only</u> selected, relevant and major achievements from your undergraduate or other-graduate education
- <u>Do NOT</u> include any high school activities and achievements



### Seven Characteristics (cont.)

- #5 Concise (Succinct)
  - In <u>general</u>, should not exceed 2 pages in length (but not an absolute limit!)



- Use succinct-yet-descriptive phrases, versus complete sentences (every unnecessary word works against you..."reader-friendly")
- Emphasize performance, achievements and outcomes.
- Much less emphasis on membership, duties and process
- Use performance-oriented action or power verbs to highlight achievements (see next slide)

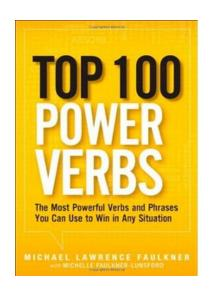


# Examples of Active, Positive Action/Power Verbs

Highlight: **Performance, Achievement** and **Outcomes** 

- Achieved
- Assisted
- Authored
- Awarded
- Chaired
- Completed
- Created
- Defined
- Developed
- Established

- Executed
- Initiated
- Organized
- Published
- Responsible (for)
- Selected (to or as)
- Succeeded
- Trained
- Taught
- Supervised





#### Seven Characteristics (cont.)

#### #6 – Distinctive



- Fact: Program Directors are going to be reviewing dozens to hundreds of other CVs. Your CV information needs to distinguish you from others.
- Leave the reader wanting to know more about you, not less.
- The content of your CV needs to address two basic questions every
   Program Director asks himself/herself during review of candidate CVs:
  - "What are the 3-6 things that distinguish this person from other residency applicants to our Program?"
  - "What are 2-3 good reasons why our Program should invite this person for an interview, versus someone else?"



#### Seven Characteristics (cont.)

# MISTAKES

#### #7 – Error-Free

- Your CV MUST be 100% error-free. There can be no typos, misspellings, punctuation mistakes or other errors
- Proof Read....Spell-Check......Proof-Read Again...Repeat
- A misspelling or other typo in your CV damages your credibility with the Program Director
- Have 1-2 other people read your CV, looking especially for errors and lack of clarity
- Trick Review once by reading backwards



## Suggested Sections Within the CV (ERAS-Consistent Formatting)

- General Information (name, address, etc.)
- Post-secondary education (undergraduate, graduate and professional education)
- Training (if applicable)
- Experience (work/military service, volunteer, research)
- Publications
- Certification and Licensure
- Language (incl. speaking, reading and writing fluency levels)
- Miscellaneous (hobby, interests, honorary and professional societies, leadership positions, awards, etc.)

mention	North Smith	SAM, RESCHOOL	400,0044000
na r moganitore			100.11010.0.0
	HDEX	1100	
Chinestiy of California, B Department of Sout Asian Studies	t & Southwest	Bridg Ch	800-807
Mile South & South American Institute of Telli Advanced Language	ne Studies	A Service of Buildfor Monto? Youkhapattum, AP, Balla	MG-1166
Brown University '78 BA South South St		Stredens 30	304-500
School Se Selevandened St Tilesan Strafes Sea		Titol, Blotter, Nepal, India	100-100
	TEACHINGA	APPOINTMENTS.	
Conducts Western Resource Professor Palmani		TC Retails	1057-107
Conduct Student Energy Stilling St. C III	ner of Bodie	TC Beholo	180-80
Conducts Student Entract 3/4 121 - Chercost	Selice Country	EC Bulliolo	100-500
Conducts Windows Sections 3/4 EUA - Clean Se Conducts Windows Sections	witer of India	DC Balanto DC Balanto	169-1209
30, 800 - India in Conducts Realized Engineer	to Notice." Eye for	TC Retails	160 - 160
Coulous Student Books Sn C140 - Eleks S		TC Behrlip	MET-12/07
	23654	IMINI	
Pendegel  Subject Landso LEF  Fendegel  Becam, Enter & Ellin, LLF  Fendegel  Gliddeney & Warn LLF		Sm Familion Ch	281-182
		San Francisco, Ch.	508-1108
		San Prancisco, Ch.	3/40 - 1/44
Instructor & Prinate Trans Princeton Review		Posidose (El	456.456
	58.	1.45	
Languages Healtreit Marsin	Advanced Sandari. Advanced Telaps. Intermediate Pulis. Sacremediate Tamil. Septemby Healt. Beyinning Threas. Concern Startin, Guitarin, Computer		
Computer Training:	Manual May 47M, Louis Notic Waster		



#### Part of an ERAS-Generated CV

[ AAMC Test Program (For Practice Only) ]

Sutton, Luke Sebastian III (13434208); MyERAS Application - (Page 1)

2014255648

#### MyERAS Application

#### **General Information**

Name: Sutton, Luke Sebastian III Applicant ID:

Previous Last Name: AAMC ID: 13434208

Preferred Name:

School: University of the West Indies, Trinidad USMLE ID:

8-888-888-8 NBOME ID: 111148

E-mail: myeras@aamc.org

Gender: Male Birth Date: 07/27/1979

Birth Place: Diego Martin, Trinidad and Tobago

Citizenship: Foreign National Currently in the U.S. with Valid Visa NRMP ID:

Current Visa / Employment Authorization Status: Participating in the NRMP Match:

B-2 - Temporary visitor for pleasure Visa Sponsorship Needed:

Expected Visa / Employment Authorization Status (s):

E-2 L2

Self-Identification:

Black or African American African American Afro-Caribbean African

Present Mailing Address:

450 Barcelona Ave Madrid, BH789

Spain

Preferred Phone #: 7035551200

Alternate Phone #:

Mobile #: Pager #: Fax #:

Permanent Mailing Address:

Participating as a Couple in NRMP: No

450 Barcelona Ave Madrid, , BH789

Spain

Phone: 7035551200

Military Service Obligation/Deferment? No Other Service Obligation? No

Misdemeanor Conviction

in the United States? NO Felony Conviction

in the United States? No Limitations? No

#### Medical Licensure

ACLS: 01/12/2014 Yes Exp. Date: PALS: Yes Exp. Date: 01/01/2014

DEA Reg. #: None Board Certification:

Medical Licensure

Generated from the MyERAS

Application Worksheet



#### Key – In Creating Your CV, Remember What Program Directors Are Looking For



 EDUCATION - Aside from your GPA and Board Scores, does your medical school have a track record of producing residents who have done well in our program(s)?

[For VCOM, Wake Forest-Baptist Medical Center is one example]

 EXPERIENCE – Has this candidate engaged in extracurricular activities that indicate he/she is likely to be a diligent resident?

# In Creating Your CV, Remember What Program Directors Are Looking For



PUBLICATIONS, AWARDS & ACCOMPLISHMENTS-Has this candidate shown a commitment to excellence among his/her peers and/or a commitment to improving medical literature? Might this candidate become a leader in our residency program (chief resident, etc.) or in this specialty upon completion of training?

#### A Technical Note About ERAS and Publications -

Regardless of how you enter publications on your Application, ERAS will resort your publications into alphabetical order, not reverse chronological order.

To over-ride this and obtain a reverse chronological listing on your ERAS CV, consider placing a number and period in front of every publication you list, starting with the most recent publication (for example: 1. Smith, xxxx)



# In creating Your CV, Remember What Program Directors Are Looking For

- LANGUAGE FLUENCY Many of our patients speak \_\_\_\_\_, and this candidate is also fluent in \_\_\_\_\_. This could be very useful to us in the clinical setting.
- HOBBIES AND INTERESTS Does this candidate have hobbies and other interests in common with our clinical faculty and other residents?
- MEMBERSHIPS Does this candidate demonstrate an appreciation for the professional community in which he/she will be training and eventually practicing?



#### Part III -

## Some Residency CV "DOs" and "DON'Ts







- Place items within each section in reverse chronological order
- Judiciously use headings, subheadings and indentations to make the CV easier to read
- Include publications that have been submitted, but have not been published (indicate as "submitted")
- Use the "date issued" or "date completed" for any licenses or certificates, versus expiration date (exception – MyERAS Application may require expiration dates)
- Use consistent formatting throughout, including consistent font size(s) and font type





#### <u>DO:</u>

- Proof for pagination errors (e.g., a section heading only on bottom of Page 1 and content on Page 2)
- Include relevant and major accomplishments and activities from undergraduate years and/or military service
- Account for any major time gaps between undergraduate graduation and start of medical school (major blocks of time; especially important for non-traditional students)
- Have 1-2 sets of "neutral eyes" proof read your CV...don't just have your mother or spouse proof for you!
- Complete your formal CV as soon as possible. Remember, it's not just for your ERAS Application (e.g., 2<sup>nd</sup> Year Scholarship Applications)





#### DO:

- Try to include team-focused activities and accomplishments ("helped" or "collaborated" action verbs are just fine and indicate that you are a team player)
- Remember to include undergraduate or graduate thesis or dissertation, especially if relevant to health care or science
- Include undergraduate varsity athletic activities, especially if scholarship-related or at higher Division levels
- Use proper medical bibliographic reference style (i.e., Index Medicus style) for publications





## DO:

- Bring sufficient copies of formal CV with you on interviews (at least one for each interviewer)
- Minimize any reviewer bias (even unconscious), by being as neutral as possible regarding any activities involving religious or political organizations
- Try to obtain examples of CVs from classmates 1-2 years ahead of you. They can give you some examples of a finished product
- Avoid repetitive content. Determine the best single location for a piece of information and only enter it there.





### DO:

- Remember to include Magna Cum Laude, Summa Cum Laude or Cum Laude honors in undergraduate graduation information.
- Include cities, states and graduation or attendance dates for all relevant post-secondary schools and colleges attended
- Make sure undergraduate and graduate versus medical school honors, achievements, publications and research are clearly separated and identifiable as to which educational level they occurred in



- Use nicknames or partial name, versus full legal name
- Include any information regarding high school accomplishments or prior to that
- Rely on Spell Check and your own eyes to catch all typos and other errors. Get outside parties to proof as well.
- Attempt "creative formatting" or paper color to make your CV "distinctive"
- Insert your name in a font larger than 14 (having your name stand out as a "marquee" can indicate arrogance)





- Include "Curriculum Vitae" at the top of the first page. Anyone that reads this document will know what it is.
- Use complete sentences instead of short phrases with action verbs
- Indicate that you are fluent in English in the Languages section (unless there are special circumstances where you need to highlight this fact)
- Include license or certificate numbers in your CV (exception: where MyERAS Application specifically requires this)
- "Pad" a particular section just to put something in the blanks. For example, if you have not published anything, then leave that section blank (or leave section/sub-section out completely).





- As a general rule, DON'T include the following type of personal information in your CV:
  - Social Security Number
  - Height and Weight
  - Birth date/age
  - National Origin
  - Race
  - Religion
  - Political affiliation
  - Gender
  - Marital status and/or number of children
  - Names of spouse and/or children





- Include Board Scores or GPA (they will be provided elsewhere and are not appropriate for a formal Residency CV)
- Forget to include all certifications and the year completed (ACLS, etc.)
- Forget to include the title of your position and dates of employment for all relevant paid employment, incl. military service
- Forget to include your relevant skill level on each language you list (fluent, conversational, etc.)



#### Part IV -

## CV Support Resources and Summary



#### Some Useful Supporting Materials



- MyERAS Residency User Guide 2016 Edition https://www.aamc.org/students/download/432542/data/ user guide myeras residency.pdf
- The Dictionary of Concise Writing; 2<sup>nd</sup> Edition; Robert Hartwell Fiske; 2006 (available at Amazon)
- <u>Top 100 Power Verbs</u>; Michael L. Faulkner and Michelle Faulkner-Lunsford; 2013 (available at Amazon)
- Samples of Residency CVs; Ohio State University College of Medicine website (click the "Student Life" tab, then the "Career Advising" tab; then the "The CV" tab)
- Getting Into A Residency: A Guide for Medical Students; 8<sup>th</sup> Edition; Kenneth V. Iserson, M.D.; 2013 (available at Amazon)



## Some On-Campus Support Resources for CV Advising and Reviewing

- Adrienne Z. Ables, PharmD; Assistant Dean for Faculty Development
- Matthew Cannon, DO; Discipline Chair of Family Medicine
- Ronald Januchowski, DO; Associate Dean for Curriculum, Assessment, and Medical Education
- Lindsey Ridgeway, PhD; Assistant Vice President for Student Services
- Paul K. Switzer, MD, DHA; Associate Dean for Clinical Affairs
- Michael Tobin, DO, MBA; Associate Dean for Postgraduate Affairs

#### Summary

- Remember the ultimate objectives of the residency CV:
   Secure audition rotations, interviews and successfully Match during your senior year!
- Start preparing your hardcopy residency CV as soon as you can and devote sufficient time to make it "excellent" and error-free
- Complete your hardcopy formal CV first (now) and then go on to enter
   CV information into your MyERAS Application during your 4<sup>th</sup> Year
- In creating your CV...try to think like a Program Director. What is important to them? What are they looking for? What makes you stand out?
- Make sure your CV highlights your distinctive accomplishments
- Make sure your CV exhibits all seven of the key CV characteristics



# QUESTIONS AND DISCUSSION

